



PRACTICAL LANDING PAGE DESIGN



advice for non-designers











Lauralee Flores

Web Designer



Josh Ledgard

Co-Founder





DESIGN GUIDELINES



Make it readable. Answer what, why, & how.

Not readable



Learn IASTM with the M2T-

Easy to read with a good what, why, & how!





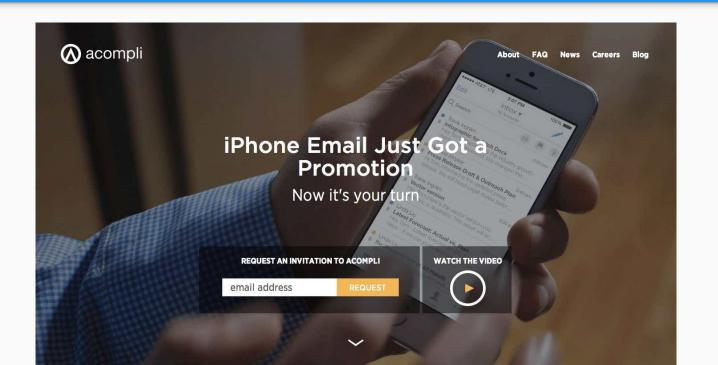
Keep it simple without a designer.

- One font style
- Minimize font size changes
- As little copy as required.
- Collect only data required
- Limit colors
- No animations
- Easy to find call to action



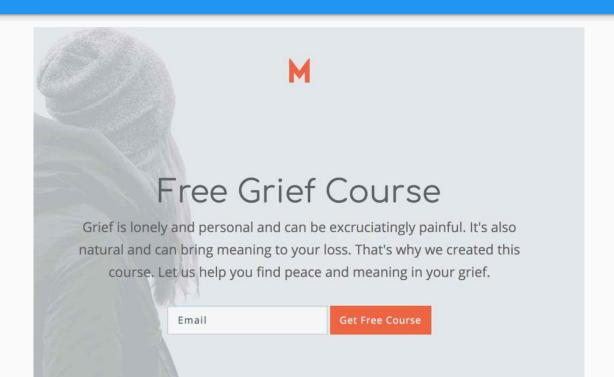


Colors: Choose 1-2 with each having a role





Call to action: Find from 10' without distractions that take people away



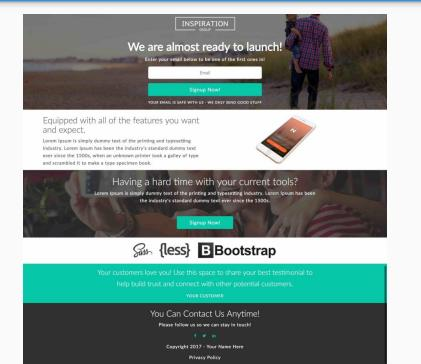


Fonts: Pick one and limit variations in size, color, and emphasis.





Whitespace: Let the content breath!





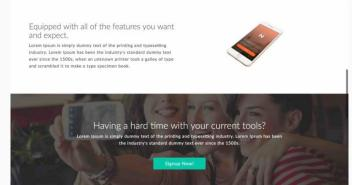


IMAGE GUIDELINES

Complementary to text.

Only as big as needed.

No text or logos included.

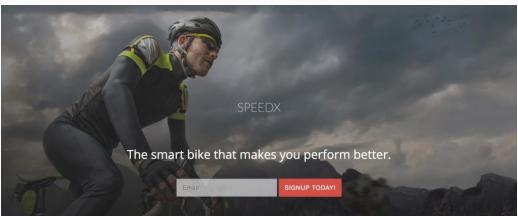
Stock photos that make sense.

Fit your message.



Built-in device charging technology





LEARN HOW TO BODY PAINT

In two weeks you'll be a professional, certified body painter. Sign up today to get 50% off.





Logos: Reasonably sized & transparent

Not transparent with background



Too large = Screaming



VALIDATE ON MOBILE

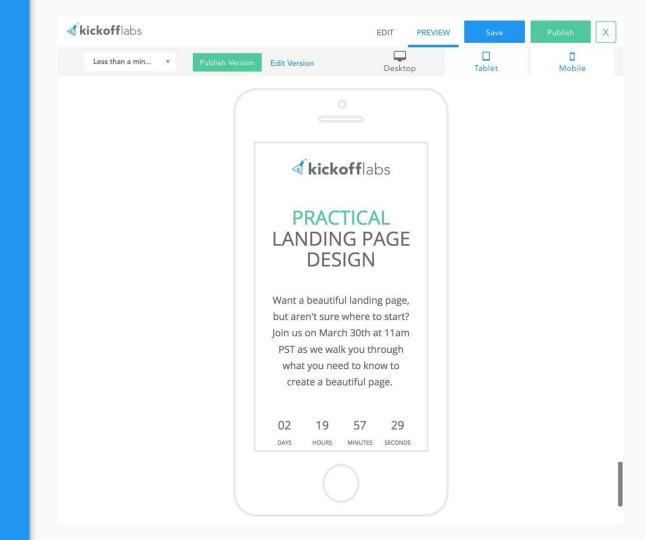
Fonts not too large

Image & videos fit

Call to action is discoverable

Content in order

Spacing well





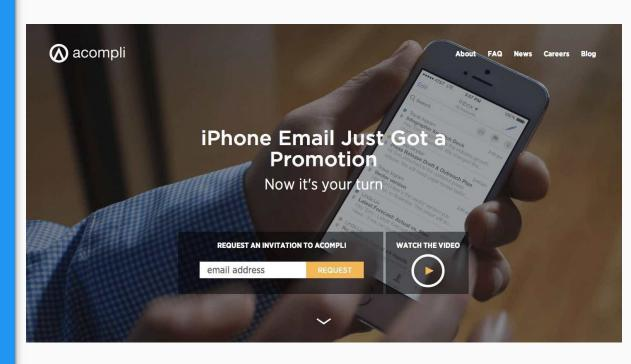
VIDEO & ANIMATION GUIDANCE

Not distracting

Not required for explanation

Doesn't slow down reading

Secondary call to action







BUILDING A GREAT LOOKING PAGE

Questions? Comments?

Email support@kickofflabs.com

